







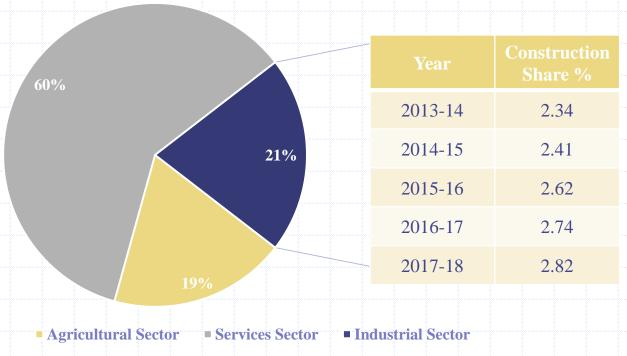
CONSTRUCTION SECTOR OVERVIEW

TABLE OF CONTENTS

- ☐ Construction Fundamentals
 - Share in GDP
 - PSDP Spending
- Projects
 - Roads | Expansion of NHA Network
 - Roads | Motorways/ Expressways
 - Major Construction Projects | 2010-18
- ☐ Technicals
 - Trend | Consumption of Inputs
 - Mechanical Resources
 - Construction Project Life Cycle
 - Major Delay Causes
- Comparison
 - Major Players
 - Peer Comparison
 - Future Outlook
- Bibliography

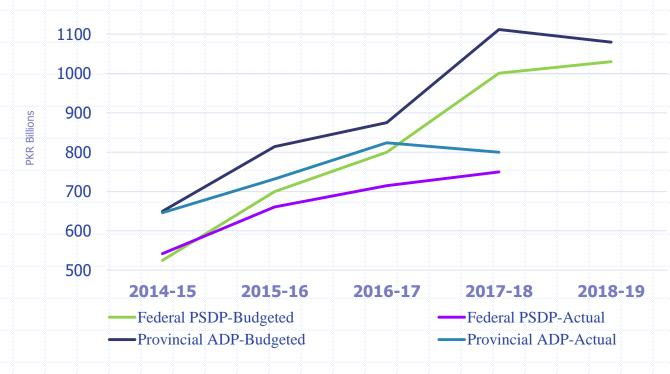
INDUSTRY SNAPSHOT

GDP | Sectoral Share | 2018



- Construction as a sub sector contributes 13.5% in industrial sector and in GDP its share is 2.82% against the share of 2.74% in FY17.
- Construction is considered as one of the potential components of industrial sector in the economy of Pakistan. This sub-sector has witnessed a growth of 9.13% against the growth of 9.84% in FY17.
- Going forward, growth seems to be a challenge, as discussed in later slides.

Budgeted vs. Actual Federal & Provincial PSDP Spending



Particulars	2014-15	2015-16	2016-17	2017-18	2018-19
Federal PSDP - Budgeted	525	700	800	1,001	1,030
Federal PSDP - Actual	542	661	715	750	
Provincial ADP - Budgeted	650	814	875	1,112	1,080
Provincial ADP - Actual	646	732	824	800	

^{*} Total Federal PSDP 2018-19 would be PKR 1,030 bln out of which PKR 230 bln would be self-financing by the corporation/authorities and PKR 800 bln would be provided through budget 2018-19.

Construction Industry

- The construction industry of Pakistan can be divided in to the following six sub-sectors.
- Most of the development in the past few years has been in highways & motorways, flyovers & bridges, and building.
- Recent uptick in the construction of power & energy projects was witnessed from 2016 onwards in CPEC related projects but since most of them are at the maturing stage, the spending in this sector is gradually declining.













HIGHWAYS & MOTORWAYS

FLYOVERS & BRIDGES

BUILDINGS

AIRPORTS

POWER & ENERGY

DAMS & BARRAGES



Construction | Roads | Expansion of NHA Network

NHA's existing development portfolio consists of 72 on-going projects with an allocation of PKR 305bln in PSDP 2017-18. Currently following are the major ongoing CPEC projects related to NHA:

Project Name	Length (Km)	Status	Indicative Period				
Short Term Projects (Eastern Alignment)							
M1 – Gojra (M-1, M-2, M4)	402	Completed	_				
Basima-Hoshab-Gwadar	400	Completed					
Multan – Sukkur (M-5)	392	Under Construction	2013 – 2019				
Khunjrab – Raikot including Atta Abad Lake	335	Completed	_				
Short to Medium Term Pro	Short to Medium Term Projects (Western Alignment)						
Surab – Hoshab (N-85)	449	Completed					
Zhob – Quetta (N-50)	331	Under Construction	2018 – 2023				
Quetta – Khuzdar (N-25)	306	Under Construction	2018 – 2023				
Medium to Long Term Projects (Central Alignment)							
D.G. Khan – Dera Allah Yar	303	Feasibility Study Plan	2023 – 2033				
D.I. Khan – DG Khan	229	Feasibility Study Plan Source: Pakistan Econo	2023 – 2033				



Construction | Roads | Motorways/ Expressways

Sr.	# Motorway/ Expressways	Length (Km)	Status
- 1.	Islamabad – Peshawar (M-1)	156	Completed
2.	Lahore – Islamabad (M-2)	357	Completed
3.	Havelian – Mansehra	39	Ongoing
4.	Hazara Motorway (E-35)	59	Ongoing
5.	Hakla – D.I.Khan	285	Ongoing
6.	Lahore – Multan (M-3)	230	Completed
7.	Faisalabad – Gojra (M-4)	58	Completed
8.	Khanewal – Multan (M-4 Extension)	56	Completed
9.	Sukkur – Multan (M-5)	392	Ongoing
10	. Hyderabad – Sukkur (M-6)	296	Procurement under process
11	. Karachi – Hyderabad (M-9)	136	Ongoing
	Total	2,064	

Source: Pakistan Economic Survey 17-18




Major Construction Projects | 2010-18

Following are some of the iconic large scale infrastructure / construction projects that have been completed in the last few years.























ORANGE LINE TRAIN LHR

MULTAN SUKKHUR MOTORWAY

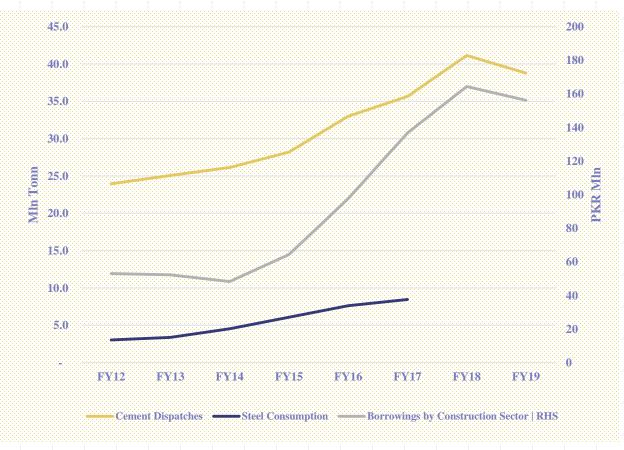
NEW ISLAMABAD AIRPORT

EMPORIUM MALL LHR

KARAKORAM HIGHWAY

LAHORE RING ROAD

Construction Sector | Trend | Consumption of Inputs



- Local cement dispatches and steel consumption has been on the rise on back of continuous economic growth over the years but both are expected to take hit in post FY18 period on account of slowing economic fundamentals.
- Further, credit off-take from banks for construction activities has shown continuous increase in the past 4 years although it is expected to slowdown on account of higher interest rate.




Mechanical Resources

- These mechanical resources are primarily used in the construction of Roads, Bridges and Highways.
- Large companies have their own inventory of specialized construction equipment.
- While smaller companies rely on renting this equipment depending on the duration and scope of the projects.





EXCAVATOR PTRs










PAVERS



















MILLING MACHINE

TRANSIT MIXER

POWER CURBER

STRADDLE CARRIER

Construction Project Life Cycle

Win Contract		Construction Starts		Delivery		Retention Money	
	Mobilization Advance		Stages of Completion		Certificate		

Every construction project has the following 7 stages in its life cycle:

- Win Contract: After successful bidding the contract is awarded to the contractor
- Mobilization Advance: Is given to the contractor so that machinery, equipment and labor can be mobilized
- Construction Starts: Within a stipulated time period, as mentioned in the contract
- Stages of Completion: The project is divided into certain number of stages and the contractor is paid after successful completion of each milestone
- **Delivery:** The project needs to be delivered within an agreed timeframe after which the contractor may accrue damages
- Certificate: When the client is satisfied and there are no pending disputes, a certificate of completion is issued
- Retention Money: Is returned to the contractor after completion of a certain time period after project delivery

Major Delay Causes with Responsible Entities– Various Delay Categories

Delay Cause	Category of Delay	Responsible Entity	Delay Criticality Ranking
Change orders/ directives	Contract Related Delays	Owner	1
Labor productivity issues	Labor Related Delays	Contractor	2
Poor site management and supervision	Management/ Administrative Delays	Contractor	3
Inspections/ Audits	Construction Site Related Delays	Contractor	4
Poor cost estimation & control	Management/ Administrative Delays	Contractor	5

Categorical Delay Criticality Ranking with Responsible Entities

Category of Delay	Major Responsible Entity	Delay Criticality Ranking
Design related delays	Consultant (100%)	1
Financial/ Economic Delays	Owner (100%)	2
Contract related delays	Owner (85.71%)	3
Construction site related delays	Contractor (64.29%)	4
Subcontracted work related delays	Contractor (100%)	5



Construction Industry

Major Players

Infrastructure

(Roads, Bridges, Pipelines, Irrigation)

- ZKB
- SKB
- AKB
- Matracon Pakistan
- SARCO
- Habib Construction Services
- Usmani Int. Associates
- MAAKSONS

Building Works

(Buildings, Housing Schemes)

- Mughals
- Guarantee
- Paragon
- MAAKSONS
- Kingcrete Builders
- Bahria Town

Niche Markets

Army & DHA

MAAKSONS

Road Infrastructure

ZKB

Building Works & Real Estate

Kingcrete Builders

Fast Track

Habib Construction Services

Construction Sector – Peer Comparison

Client Name		Khan & thers		Aleem & Sons	Ha Consti	bib ruction	O	crete lders		nani ational
	Partn	ership	Priva	te Ltd	Public	Unlisted	Partn	ership	Priva	te Ltd
Ratings	Current	Previous	Current	Previous	Current	Previous	Current	Previous	Current	Previous
~~_										
Rating - Long Term	A-	-	BBB+	BBB+	BBB	A-	BB	BB-	BBB-	BBB-
Rating - Short Term	A2	-	A2	A2	A3	A2	В	В	A2	A2
Financial Indicators	FY18	FY17	FY18	FY17	FY18	FY17	FY18	FY17	FY18	FY17
Revenue (PKR mln)	40,298	27,623	5,300	3,220	10,508	17,916	3,395	1,059	1,984	610
GP Margin (%)	21%	20%	17%	20%	-14%	17%	17%	23%	17%	18%
~~										
Net Profit (PKR mln)	5,024	3,262	337	266	(1,969)	1,459	114	5	118	37
NP Margin (%)	12%	12%	6%	8%	-19%	8%	3%	0%	6%	6%
Equity	47,342	45,572	2,652	2,315	4,667	6,636	1,006	1,262	1,103	935
~~										
Borrowing ST	-	-	401	523	116	153	-	196	88	103
Borrowing LT	-	-	143	167	-	-	406	340	235	260
Borrowing - Total	-	-	544	690	116	153	406	536	323	363



Construction Sector – Future Outlook

Following factors would play a crucial role in shaping the future outlook of the construction sector.

- Socio-political stability
- Sustainability and growth in PSDP CPEC
- Economic growth
- Demand from retail side
- Funding for mega projects beyond banking systems appetite
- Tremendous room available for growth, given latent demand in multiple avenues
- Housing Schemes

Bibliography

- SBP statistical data
- Pakistan Bureau of Statistics
- PACRA in-house database
- Pakistan Economic Survey 17-18
- Assessment of Pakistani Construction Industry Current Performance and the Way
 Forward Sarosh H. Lodi, Professor and Chairman, Department of Civil Engineering, N.E.D. University of Engineering
 and Technology, Karachi, Pakistan

Analysts	S. Muhammad Obaid Supervisory Senior muhammad.obaid@pacra.com	Muhammad Abdullah muhammad.abdullah@pacra.com	Jhangeer Hanif Unit Head – Ratings jhangeer@pacra.com
	Contact	Number: +92 42 3586 9504	

DISCLAIMER

PACRA has used due care in preparation of this document. Our information has been obtained from sources we consider to be reliable but its accuracy or completeness is not guaranteed. The information in this document may be copied or otherwise reproduced, in whole or in part, provided the source is duly acknowledged. The presentation should not be relied upon as professional advice