




Industry | Product Line





Global Dynamics





Industry | Snapshot

- Market divided into *two segments*:
 - Major Appliances
 - Refrigerator
 - Deep Freezers
 - Dishwashers
 - Electric and Gas Ovens
 - Washing Machines
 - Small Appliances
 - Vacuum Cleaners
 - Toasters
 - Irons
 - Grills
 - Roasters
 - Coffee Machines
- **CY19**:
 - Industry Revenue | \$ 524bln
 - Expected growth rate ~ 9%
 - Major Appliances | largest segment by revenue ~ 64% | \$ 337bln

Small Kitchen Appliances

- Main impact | prices (82%) and volume (18%)
- Revenue growth | 2.3%
- Small Appliances | segment by revenue ~ 36% | \$ 187bln
 - Small Kitchen Appliances | share in revenue ~ 52%
- Industry Drivers | high consumer income



Local Dynamics





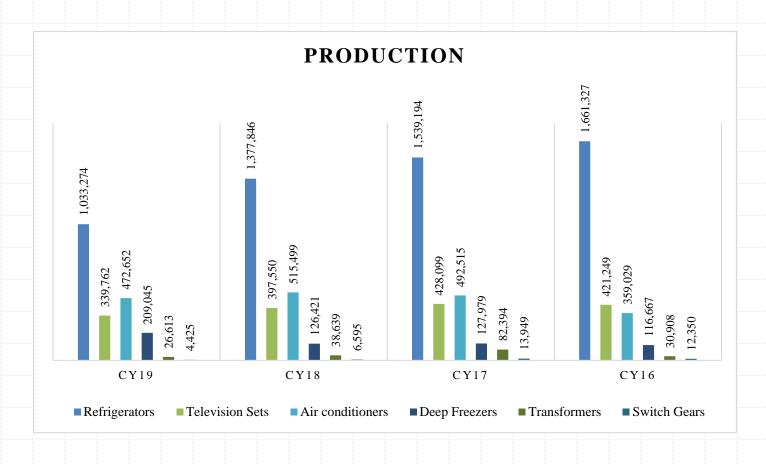
Industry | Snapshot

FY19

- Manufacturing Segment | LSM
 - Share in manufacturing | 78%
 - Share in GDP | 10.2%
 - Growth declined | 7.8% (FY18: 6.3%), Target | 8.1%
- Electronics Sector
 - Share in LSM | 23.7% (FY18: 73.8%)
 - Share in GDP | 2.1%
 - Growth | 23.7%
 - Key driver | air conditioners and deep freezers
- Industry Drivers
 - Population Growth
 - Pakistan | 6th populated country
 - Average Population Growth | 2%
 - Urbanization
 - Growth | 1%
 - Improved disposable income
 - Per Capital Income | up by 6%
 - Spending on household appliance | 2-3%



Industry | Production



Growth in Production:

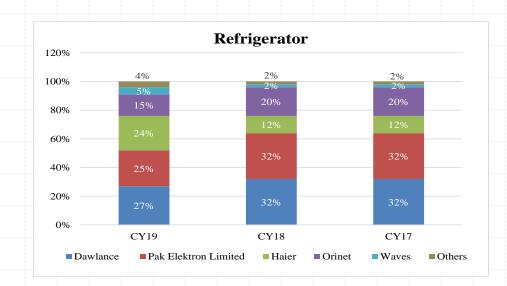
- Deep Freezers | 79%
- Air Conditioners | 32%

Decline in Production:

- Switch Gears | 64%
- Refrigerators | 38%
- Television Sets | 19%
 - Transformers | 14%

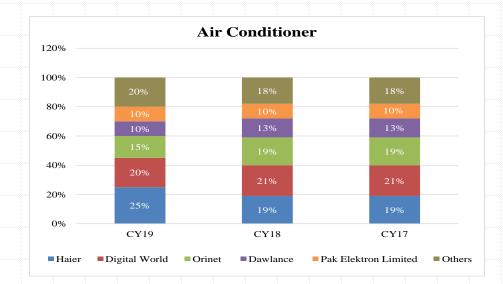
Source: Pakistan Bureau Of Statistics







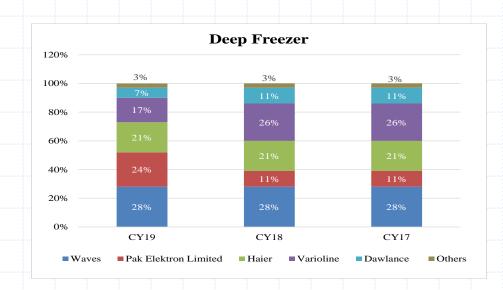




- Moderate Concentration | Top
 3 players ~ 60% share
- Market Leaders | Haier and Gree

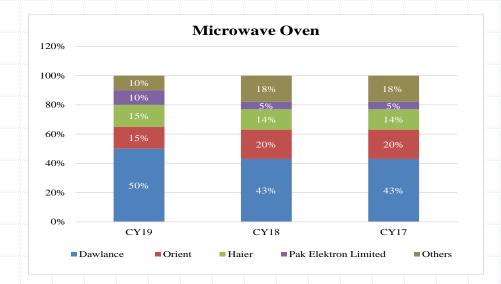
Source: Industry Players





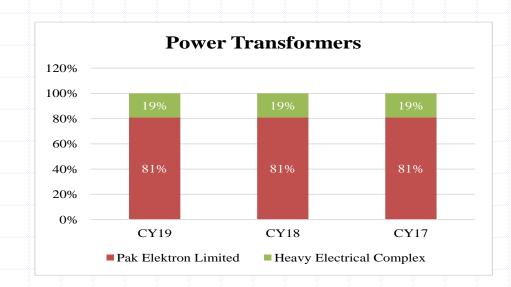






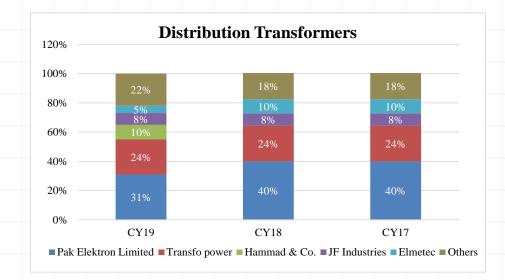
- High Concentration | Top 3 players ~ 80% share
- Market Leaders | Dawlance and Orient







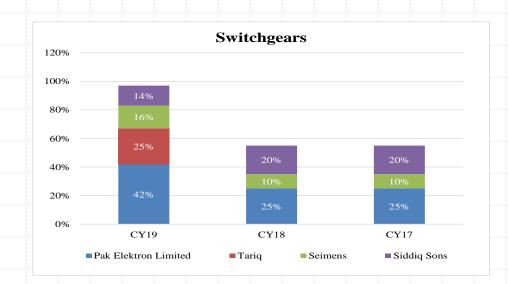


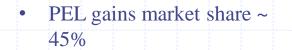


- Moderate Concentration | Top
 3 players ~ 65% share
- Market Leaders | PEL and Transfo Power

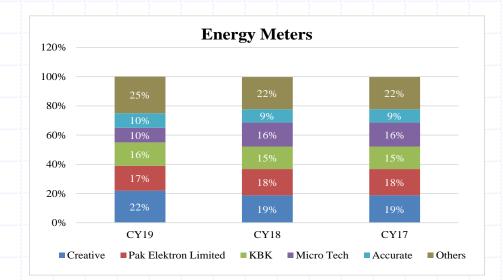
Source: Industry Players











- Low Concentration | Top 3
 players ~ 55% share
- Market Leaders | Creative and PEL

Source: Industry Players



Industry | Price Trend

| Average Prices | | | | |
|---------------------------|-----------|-----------|-----------|--|
| Product Line | Feb'20 | Jun'19 | Jun'18 | |
| Appliancs Segment | | | | |
| Refrigerators | 44,999 | 44,769 | 41,704 | |
| Air conditioners | 76,499 | 77,051 | 58,511 | |
| Deep Freezers | 47,384 | 49,306 | 46,513 | |
| Wasing Machines | 122,999 | 115,619 | 108,682 | |
| Micowave Oven | 16,499 | 12,250 | 10,342 | |
| Water Dispenser | 18,999 | 16,095 | 14,474 | |
| LED TV | 30,901 | 29,962 | 28,408 | |
| Power Segment | | | | |
| Energy Meters | 8,780 | 9,504 | 15,078 | |
| Switch Gears | 124,200 | 172,105 | 221,362 | |
| Power Transformers | 2,587,000 | 5,161,420 | 6,219,327 | |
| Distribution Transformers | 503,000 | 866,665 | 931,850 | |



Industry | Regulatory Structure

| Regulatory Structure | | | | |
|------------------------|-----|-----------------|--|--|
| Doganintian |] | FY19 | | |
| Description | CBU | AC Parts | | |
| Customs Duty | 20% | 16% | | |
| Additional Custom Duty | 1% | 0% | | |
| Regulatory Duty | 40% | 0% | | |
| Sales Tax | 17% | 17% | | |
| Additional Sales Tax | 3% | 0% | | |

^{*} No change in regulatory structures since FY18





Industry | Outlook

- Strong Competition among industry players
- High reliance on imports Leading to rising cost of production
- Industry margins under pressure though cost passed on to consumers in most segments
- Demand could be impacted due to high inflation and rising prices Volumes already down especially in refrigerators
- Power Segment dependent on Government spending through PSDP utilization and reform programs
- Potential for exports to Afghanistan, Africa and UAE (power segment)





Analyst

Faiqa Qamar

faiga.gamar@pacra.com

Contact Number: + 92 42 3586 9504

DISCLAIMER

PACRA has used due care in preparation of this document. Our information has been obtained from sources we consider to be reliable but its accuracy or completeness is not guaranteed. The information in this document may be copied or otherwise reproduced, in whole or in part, provided the source is duly acknowledged. The presentation should not be relied upon as professional advice.